ALAMEDA COUNTY

Social Services Agency

March 2016 MONTHLY REPORT



Our Mission

To promote the economic and social well being of individuals, families, neighborhoods and communities.

Our agency is comprised of over 2,400 individuals working collectively and in partnership with community based organizations to serve the needs of the community.

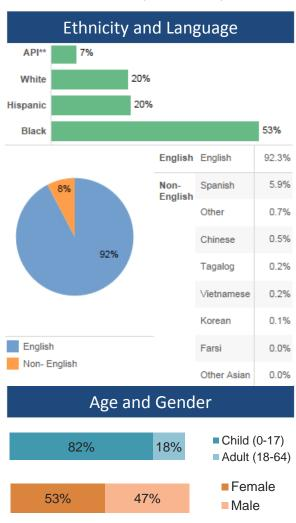




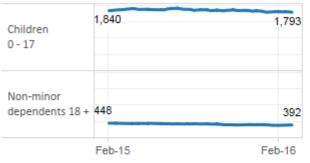


Child Welfare

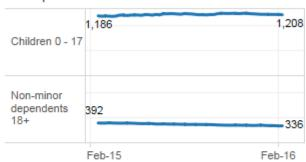
Child Welfare (CW) provides services to improve the lives of children and families in Alameda County by serving children and youth who have experienced, or are at risk of experiencing, abuse or neglect.



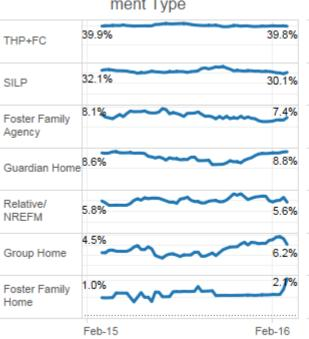
Child Welfare Children and Non-Minor Dependent Youth in Cases



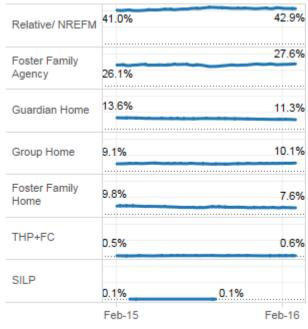
Child Welfare Children and Non-Minor Dependent Out-Of-Home Placements



AB 12: Child Welfare Non-Minor Dependent Youth 18+ in Placement by Placement Type



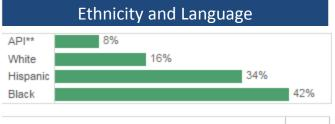
Child Welfare Children 0 - 17 in Placement by Placement Type




^{*} Definition of terms on last page **Asian Pacific Islander

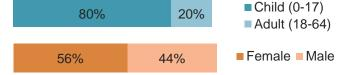
CalWORKs

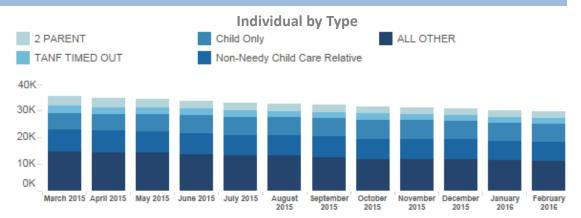
The California Work Opportunity and Responsibility to Kids (CalWORKs) Program provides time-limited cash aid, employment and employment support services to eligible adults with children.

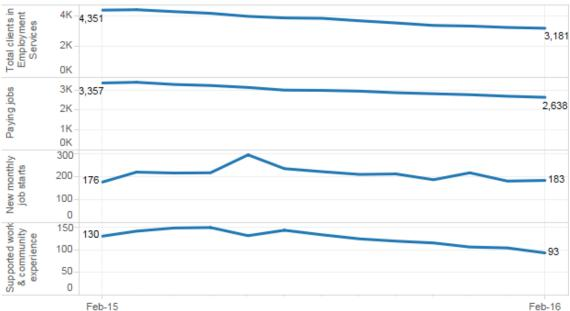












 Cases

 Feb 2015
 16,656

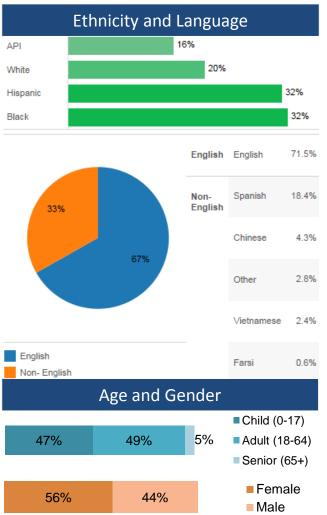
 Feb 2016
 14,246

 % Change
 -16.9%

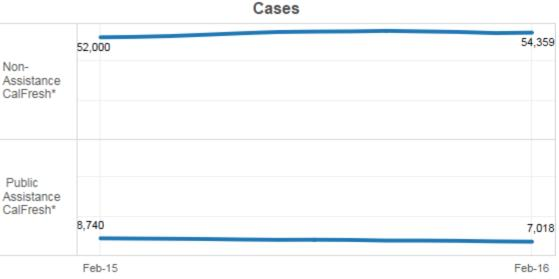
^{*} Definition of terms on last page **Asian Pacific Islander

CalFresh

CalFresh (formerly known as Food Stamps) is California's version of the Federal Supplemental Nutrition Assistance Program (SNAP). The CalFresh Program helps to improve the health and well-being of qualified households and individuals by providing them a means to meet their nutritional needs.






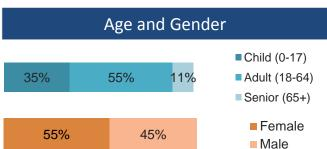


 $^{^{*}}$ Definition of terms on last page ** Asian Pacific Islander

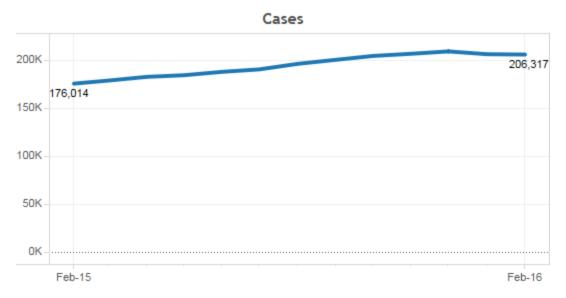
Medi-Cal

Medi-Cal (MC) provides coverage for comprehensive medical services for low-income children, families, seniors, and persons with disabilities of Alameda County.





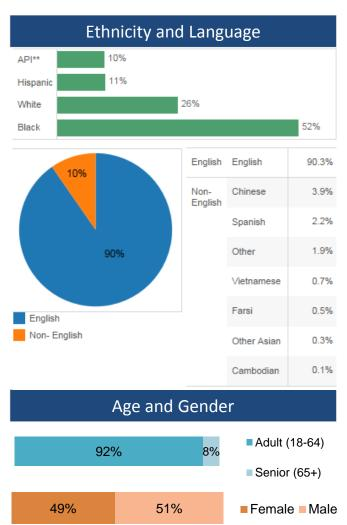




^{**}Asian Pacific Islander

General Assistance

General Assistance (GA) provides cash aid to indigent adults and emancipated minors who are legal residents of Alameda County and who have no other means of support.



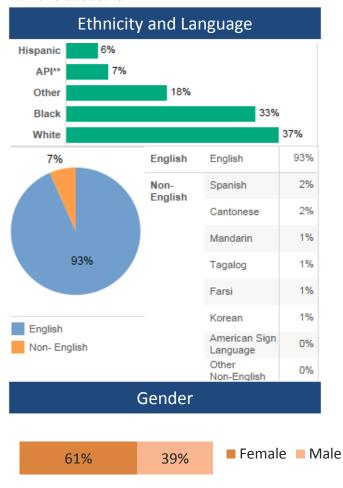




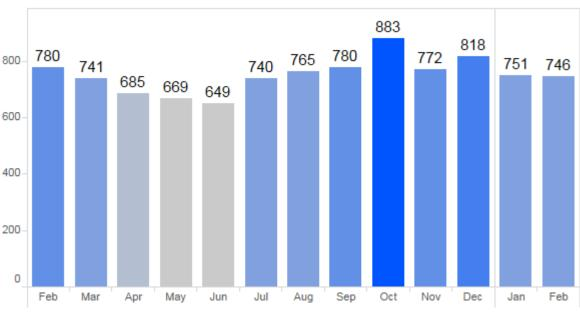
⁶

Adult Protection

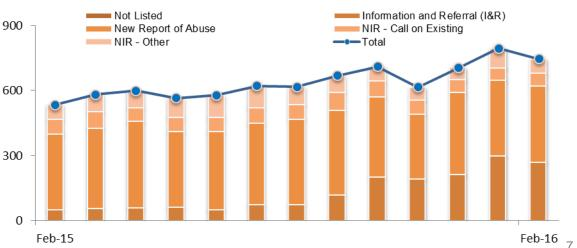
Alameda County Division of Adult Protection (DAP) consists of Adult Protective Services (APS), Office of the Public Guardian-Conservator (PG/PC), and the Public Administrator's Office (PA). Together these programs provide a continuum of services that form a safety net for vulnerable adults.



APS Active Cases

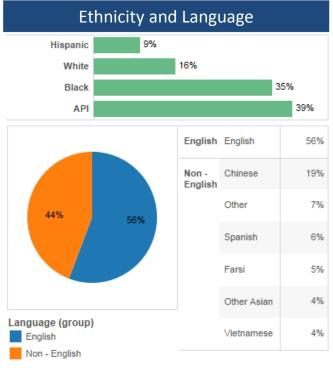


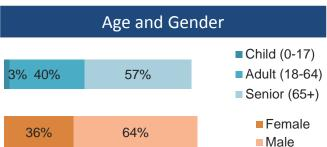
Intake by Type



In-Home Supportive Services

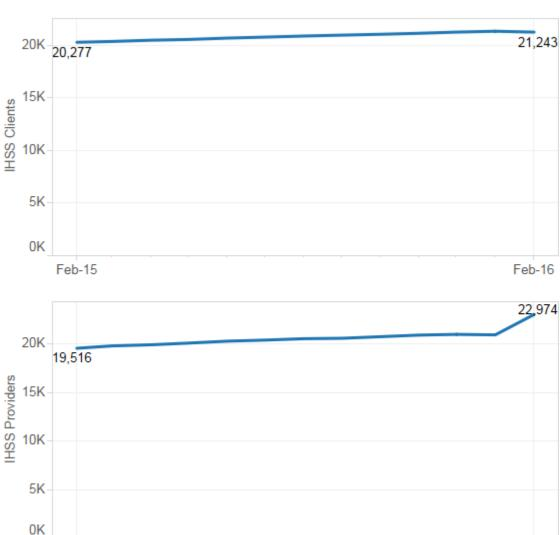
IHSS provides homecare for the elderly and persons with disabilities to support them in their own homes and communities, rather than placing them in more restrictive and expensive institutional care settings.





Feb-15

IHSS Clients and Providers



Feb-16

Area Agency on Aging

The Alameda County Area Agency on Aging (AAA) prevents isolation, premature institutionalization, abuse, and negative health outcomes for seniors. In partnership with County-based adult services programs and a wide network of community-based organizations, the AAA provides a continuum of care that is both responsive to seniors' needs and flexible in design.

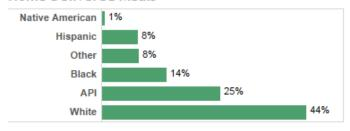
continuum of care that is both responsive to seniors' needs and flex in design. Ethnicity Congregate Meals Native American 1% Other 5% Hispanic 10% API 18%

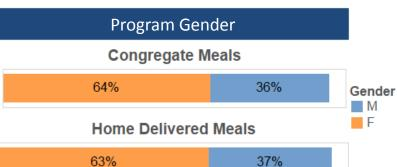
24%

Home Delivered Meals

Black

White





Access to Nutritious Food

Congregate and Home Delivered Meals provide meals to Alameda County Seniors who cannot prepare or obtain nutritionally adequate meals for themselves. These meals assist clients to maintain a nutritious diet.

Total Individuals Served: 6,750



Total Meals Served: **51,644**



Demographics by Program - Individuals

| | | Madi Cal | | | | General | | | | | Child Welfare | | | | | |
|-----------------|----------------------------|----------|----------------------------|------|--------|---------|--------|------|---------------------|------|--------------------|------|------------------|------|--|--|
| T I.D | Medi-Cal 378,420 | | CalFresh 120,224 | | 30,078 | | 21,413 | | Assistance 8,364 | | - | | | | | |
| Total Persons* | | | | | | | | | | | 2,188 All Cases | | 1,547 In Care | | | |
| Senior Males | 16,331 | 4% | 2,386 | 2% | | 0.03% | 3,614 | 17% | 234 | 3% | - | | - | - | | |
| Senior Females | 25,131 | 7% | 3,424 | 3% | 4 | 0.01% | 8,529 | 40% | 401 | 5% | | | | | | |
| Adult Males | 88,023 | 23% | 22,789 | 19% | 1,119 | 4% | 3,605 | 17% | 4,722 | 56% | 139 | 6% | 115 | 7% | | |
| Adult Females | 118,336 | 31% | 35,607 | 30% | 4,766 | 16% | 4,934 | 23% | 3,008 | 36% | 256 | 12% | 224 | 14% | | |
| Child Males | 66,240 | 18% | 28,035 | 23% | 12,000 | 40% | 496 | 2% | | 0% | 891 | 41% | 608 | 39% | | |
| Child Females | 64,359 | 17% | 27,984 | 23% | 12,181 | 40% | 235 | 1% | 0 | 0% | 902 | 41% | 600 | 39% | | |
| Ethnicity | | | | | | | | | | | | | | | | |
| API | 94,152 | 24.9% | 18,696 | 16% | 2,423 | 8% | 7,900 | 37% | 872 | 10% | 142 | 6% | 89 | 6% | | |
| Black | 71,895 | 19.0% | 38,886 | 32% | 12,607 | 42% | 7,094 | 33% | 4,364 | 52% | 1,140 | 52% | 863 | 56% | | |
| Hispanic | 125,209 | 33.1% | 37,933 | 32% | 10,060 | 33% | 1,873 | 9% | 881 | 11% | 436 | 20% | 279 | 18% | | |
| Native American | 1,099 | 0.3% | 439 | 0% | 58 | 0% | 59 | 0.3% | 47 | 1% | 42 | 2% | 34 | 2% | | |
| White | 85,695 | 22.6% | 24,254 | 20% | 4,929 | 16% | 3,275 | 15% | 2,198 | 26% | 425 | 19% | 280 | 18% | | |
| Other/None | 371 | 0.1% | 15 | 0% | 1 | 0% | 1,212 | 6% | 2 | 0% | 3 | 0.1% | 2 | 0.1% | | |
| Total | 378,420 | | 120,224 | | 30,078 | | 21,413 | | 8,364 | | 2,188 | 100% | 1,547 | 100% | | |
| Language | | | | | | | | | | | | | | | | |
| English | 243,049 | 64% | 85,504 | 71% | 23,537 | 78% | 11,829 | 55% | 7,452 | 90% | 2,018 | 92% | 1,444 | 93% | | |
| Non-English | 136,325 | 36% | 34,898 | 29% | 6,832 | 22% | 9,584 | 45% | 797 | 10% | 170 | 8% | 103 | 7% | | |
| Cambodian | 558 | 0.1% | 213 | 0.2% | 51 | 0.2% | 215 | 1% | 12 | 0.1% | | 0% | | 0.0% | | |
| Chinese | 29,179 | 8% | 5,130 | 4% | 237 | 1% | 4,033 | 19% | 318 | 4% | 11 | 0.5% | | 0.4% | | |
| Farsi | 1,901 | 1% | 755 | 1% | 206 | 1% | 980 | 5% | 26 | 0.3% | 1 | 0% | | 0.1% | | |
| Spanish | 81,073 | 21% | 21,989 | 18% | 5,165 | 17% | 1,212 | 6% | 183 | 2% | 129 | 6% | 79 | 5.1% | | |
| Vietnamese | 8,693 | 2% | 2,845 | 2% | 232 | 1% | 759 | 4% | 61 | 1% | 4 | 0.2% | | 0.0% | | |
| Other Asian | 4,414 | 1% | 680 | 1% | 56 | 0.2% | 841 | 4% | 44 | 1% | 10 | 0.5% | 4 | 0.3% | | |
| Other/None | 10,506 | 3% | 3,286 | 3% | 884 | 3% | 1,544 | 7% | 154 | 2% | 3 | 0% | 2 | 0.1% | | |
| Total | 379,374 | 100% | 120,402 | 100% | 30,369 | 100% | 21,413 | 100% | 8,249 | 100% | 2,188 | 100% | 1,547 | 100% | | |

Individuals by Program and City of Residence

| | | | | | | | | | | Gene | General | | | | | |
|----------------|--------------------|--------|---------|-------------|----------|-------------|----------|----------|----------|-------------|---------|-------------|------------|-------------|---------------|-------------|
| | | | Indivi | duals* | Medi-Cal | | CalFresh | | CalWORKs | | IHSS | | Assistance | | Child Welfare | |
| Location | City Population | | Clients | % of Pop | Clients | % of Pop | | % of Pop | | % of Pop | Clients | % of Pop | Clients | % of Pop | Clients | % of Pop |
| North County | 646,269 | 40.5% | 185,771 | | 175,338 | 27.1% | 68,801 | 10.6% | 18,139 | 2.8% | 12,155 | 1.88% | 5,685 | 0.9% | 685 | 0.11% |
| Oakland | 410,603 | 25.8% | 151,463 | | 142,781 | 34.8% | 59,468 | 14.5% | 16,168 | 3.9% | 9,946 | 2.42% | 5,013 | 1.2% | 594 | 0.14% |
| Berkeley | 118,780 | 7.4% | 14,561 | 12.3% | 13,613 | 11.5% | 4,167 | 3.5% | 903 | 0.8% | 1,187 | 1.00% | 438 | 0.4% | 37 | 0.03% |
| Alameda | 76,638 | 4.8% | 13,891 | 18.1% | 13,340 | 17.4% | 3,810 | 5.0% | 788 | 1.0% | 764 | 1.00% | 163 | 0.2% | 39 | 0.05% |
| Albany | 18,565 | 1.2% | 2,879 | 15.5% | 2,791 | 15.0% | 536 | 2.9% | 135 | 0.7% | 72 | 0.39% | 10 | 0.1% | | 0.03% |
| Piedmont | 11,113 | 0.7% | 512 | 4.6% | 492 | 4.4% | 67 | 0.6% | | 0.01% | 34 | 0.31% | | 0.1% | 1 | 0.01% |
| Emeryville | 10,570 | 0.7% | 2,465 | 23.3% | 2,321 | 22.0% | 753 | 7.1% | 144 | 1.4% | 152 | 1.44% | 55 | 0.5% | | 0.08% |
| Tri-City | 343,499 | 21.5% | 63,492 | 18% | 61,304 | 17.8% | 13,511 | 3.9% | 2,958 | 0.9% | 3,654 | 1.06% | 717 | 0.2% | 155 | 0.05% |
| Fremont | 226,551 | 14.2% | 36,159 | 16.0% | 34,942 | 15.4% | 7,226 | 3.2% | 1,472 | 0.6% | 2,086 | 0.92% | 461 | 0.2% | 82 | 0.04% |
| Union City | 72,744 | 4.6% | 17,427 | 24.0% | 16,845 | 23.2% | 3,994 | 5.5% | 921 | 1.3% | 1,072 | 1.47% | 158 | 0.2% | 46 | 0.06% |
| Newark | 44,204 | 2.8% | 9,906 | 22.4% | 9,517 | 21.5% | 2,291 | 5.2% | 565 | 1.3% | 496 | 1.12% | 98 | 0.2% | 27 | 0.06% |
| Central County | 326,170 | 20.5% | 112,722 | 34.6% | 108,158 | 33.2% | 31,747 | 9.7% | 7,394 | 2.3% | 4,575 | 1.40% | 1,649 | 0.5% | 409 | 0.13% |
| Hayward | 152,889 | 9.6% | 63,364 | 41.4% | 60,756 | 39.7% | 18,731 | 12.3% | 4,533 | 3.0% | 2,441 | 1.60% | 1,090 | 0.7% | 229 | 0.15% |
| San Leandro | 88,441 | 5.5% | 32,958 | 37.3% | 31,662 | 35.8% | 9,061 | 10.2% | 2,052 | 2.3% | 1,443 | 1.63% | 385 | 0.4% | 110 | 0.12% |
| Castro Valle | 61,388 | 3.8% | 9,310 | 15.2% | 8,910 | 14.5% | 2,103 | 3.4% | 417 | 0.7% | 378 | 0.62% | 103 | 0.2% | 40 | 0.07% |
| San Lorenzo | 23,452 | 1.5% | 7,090 | 30.2% | 6,830 | 29.1% | 1,852 | 7.9% | 392 | 1.7% | 313 | 1.33% | 72 | 0.3% | 30 | 0.13% |
| Valley | 216,684 | 13.6% | 24,344 | 11.2% | 23,569 | 10.9% | 5,014 | 2.3% | 1,190 | 0.5% | 903 | 0.42% | 261 | 0.1% | 79 | 0.04% |
| Livermore | 85,990 | 5.4% | 12,948 | 15.1% | 12,520 | 14.6% | 3,108 | 3.6% | 769 | 0.9% | 337 | 0.39% | 167 | 0.2% | 46 | 0.05% |
| Pleasanton | 74,850 | 4.7% | 6,107 | 8.2% | 5,935 | 7.9% | 910 | 1.2% | 184 | 0.2% | 255 | 0.34% | 47 | 0.1% | 15 | 0.02% |
| Dublin | 55,844 | 3.5% | 5,289 | 9.5% | 5,115 | 9.2% | 996 | 1.8% | 237 | 0.4% | 311 | 0.56% | 48 | 0.1% | 18 | 0.03% |
| Other | 61,947 | 3.9% | 10,195 | 16.5% | 9,955 | 16.1% | 1,133 | 1.8% | 397 | 0.6% | 126 | 0.20% | 50 | 0.1% | 860 | 1.39% |
| County Total | 1,594,569 | 100.0% | 396,624 | 24.9% | 378,420 | 23.7% | 120,224 | 7.5% | 30,078 | 1.9% | 21,413 | 1.34% | 8,364 | 1% | 2,188 | 0.14% |

Source: California Department of Finance, Demographic Research Unit, California State Census Data, City/County Population Estimates 2015; Alameda County Social Services Agency, Extract MR0009E, Geographic Information and Census Tract Extract

^{*}These are individuals receiving aid from one or more county programs, listed by city of residence. This total does not include Adult & Aging, or add up to the total of all seven programs.

Definitions and Terms

CalWORKs

Two Parent Families - Families with children living in the home with two non-disabled, natural or adoptive parents

Non-Needy Caretaker - Families with children living in the home whose natural or adoptive parents are ineligible or excluded from receiving assistance.

TANF Timed-Out - Families with children living in the home whose parents are ineligible for receiving assistance because an adult head-of-household or spouse of a head-of-household has received Federal TANF assistance for a total of 60 cumulative months

Child Only -Families with children living in the home whose parents are ineligible for receiving assistance

Total clients in Welfare to Work- All active CalWORKs adults who have been registered into the Welfare to Work (WTW) program. WTW is the mandatory employment and training program for CalWORKs adults. Clients must register for WTW unless exempted for a condition that prevents them from working. All registered WTW clients are not actively engaged in the program, as they may be scheduled for activities that have not yet begun, between activities, or non-compliant prior to sanction.

Supported work & community experience - Includes public or private sector employment, under the close supervision of the activity provider, that helps provide basic job skills, and can help lead to eventual unsubsidized employment.

Paying jobs - Includes unsubsidized and subsidized public, private sector and self-employment.

CalFresh

Non Assistance CalFresh - Client receives CalFresh assistance only

Public Assistance CalFresh - Client receives CalFresh in addition to other county assistance (e.g. CalWORKs)

Child Welfare Placement Definitions

THP+FC - Transitional Housing Program for Non-Minor Dependents in extended foster care

SILP - Supervised Independent Living Placement

Guardian Home - Placement with court appointed legal guardian

Relative/NREFM - Relative / Non Relative Extended Family Member

Group Home - 24-Hour staffed residential and/or treatment facility for foster youth

Foster Family Agency – An agency that provides foster homes through a network of providers they supervise; licensed through Community Care Licensing

Foster Family Home - County sponsored foster care home